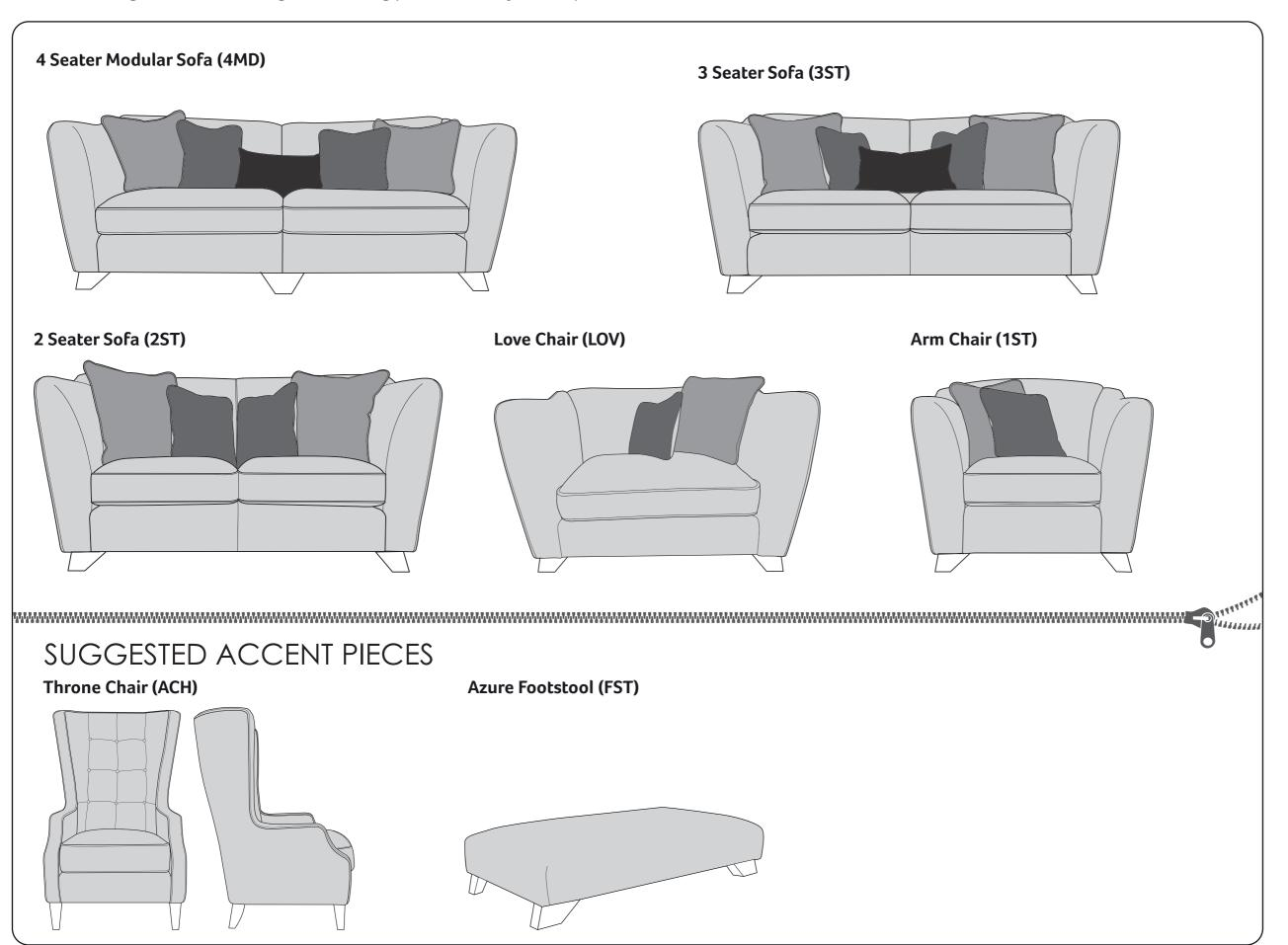



Azure Collection



AZURE COVER GUIDE - FIXED BACK

Please use this guide when ordering the following pieces to clarify cover options.









AZURE DIMENSIONS (CM)

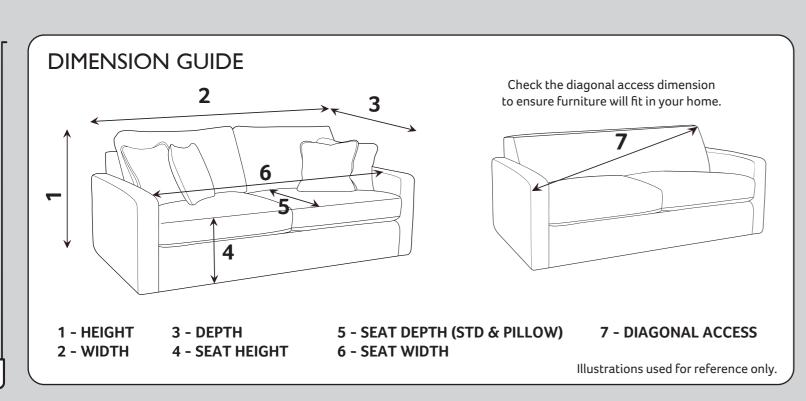
	HEIGHT	WIDTH	DEPTH	SEAT	SEAT DEPTH	SEAT	ACCESS	WEIGHT (KG)	SCATTER CUSHIONS
AVAILABLE PIECES	1	2	3	HEIGHT 4	(STD) 5	WIDTH 6	DIAGONAL 7		
4 SEATER MODULAR SOFA (4M)	90	242	99	52	69	196	260	87	4 + 1 BOLSTER
4ML/4MR UNIT	90	121	99	52	69	98	N/A	87	2
3 SEATER SOFA	90	211	99	52	69	165	229	71	4 + 1 BOLSTER
2 SEATER SOFA	90	182	99	52	69	134	202	63.5	4
LOVE CHAIR	90	145	99	52	69	97	127	60	2
ARM CHAIR	86	107	99	52	69	63	140	44	2
ACCENT PIECES									
THRONE CHAIR	122	73	88	52	54	55	102	28.5	N/A
AZURE FOOTSTOOL	33	102	62	N/A	N/A	N/A	117	12.5	N/A



- * Hardwood & composite board frame.
- * Dowelled, screwed, glued & stapled joinery.
- * Available with dark, light or Smokey Grey Feet
- * 4 seater modular sofa delivered as 2 units (LFS & RFS) for ease of delivery.
- * Award winning foamflex seat interior with 5 year guarantee.
- * Feather filled scatter cushions & bolster included for added luxury.



- * Bolt on sofa arms for ease of delivery.
- * Serpentine seat springs & silent wire.
- * Superloop back springs.



foamflex

Our new expertly engineered foam seat interior gives you the comfort of fibre with the retention of foam.

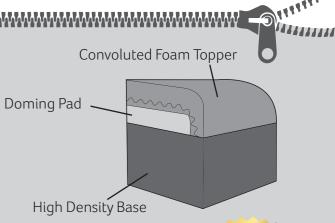
CARE GUIDE

To improve the longevity of your hand-made furniture, we recommend rotating cushions (where applicable).

For further information on maintaining your furniture, please refer to the Care Guide located under the seat platform.



Our foamflex seat interiors have been granted the FIRA GOLD Award, a mark of quality under-pinning all necessary testing of the product materials, design and production techniques.





Beech (Light) **FOOT OPTIONS:**











